

SHARED SUCCESS COMES FROM TEAMWORK

In order to guarantee your event is a huge success, please look carefully at the following:

- 1. TECHNICAL REQUIREMENTS / STAGE RIDER
- 2. STAGE PLAN
- 3. OTHER REQUIREMENTS & INFORMATION

If you have any questions or if anything is unclear, please contact us straight away.

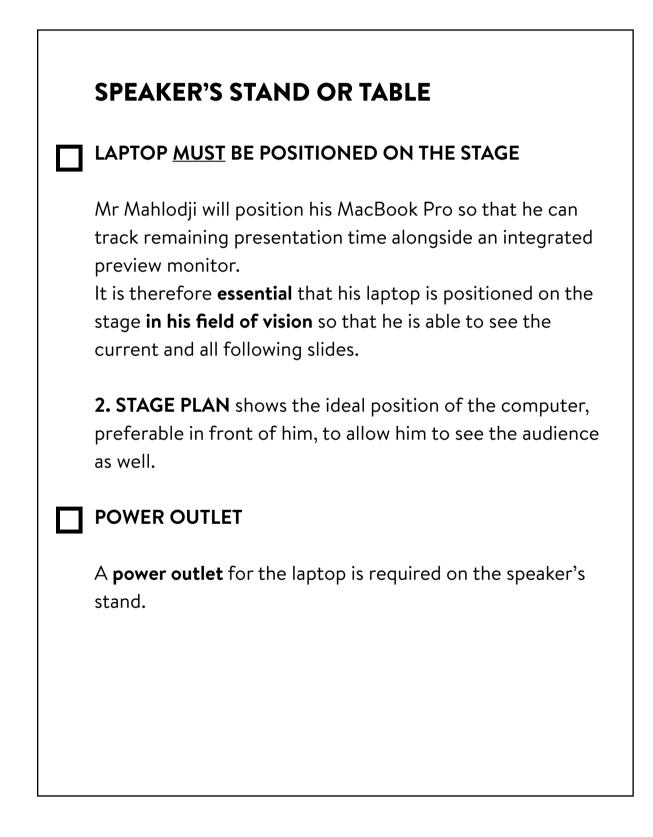


1. TECHNICAL REQUIREMENTS STAGERIDER / TECHNICAL RIDER

MR MAHLODJI USES AN APPLE MACBOOK PRO FOR HIS PRESENTATION WITH KEYNOTE 8.3. WITH SPECIAL ANIMATION LEVELS AND FONTS WHICH CANNOT BE TRANSFERRED TO ANOTHER LAPTOP. THEREFORE, IT IS IMPERATIVE THAT HE USES HIS OWN LAPTOP.

"IMAGE TRANSMISSION" REQUIREMENTS PRESENTATION SCREEN He uses videos and images in his presentations, that is why a presentation screen with a resolution of at least 1024x768 is vital. Mr Mahlodji uses the full stage for his presentation, so the presentation screen must be positioned so that he does not hide it any time (see 2 STAGE PLAN – stage front view). LIGHT SETTING The presentation screen area must be sufficiently dimmed so that dark and low-contrast photos/videos do not appear washed-out. If the screen lighting is too bright, it may be difficult to see the photos and videos, as there would be too much reflection. **CONNECTIONS FOR IMAGE AND VIDEO TRANSMISSION** Mr Mahlodji needs a **HDMi connector** for his presentation.

"AUDIO TRANSMISSION" REQUIREMENTS **SPEAKERS** Mr Mahlodji requires a speaker system which provides surround sound. CONNECTORS FOR AUDIO TRANSMISSION Mr Mahlodji requires a 3.5 mm jack (normal headphone IMPORTANT: AUDIO VIA JACK ONLY, NOT VIA HDMI if possible. VOLUME Please ask the technicians to turn this to just below maximum. Mr Mahlodji will control it himself from his laptop, as he uses videos with different audio levels. **HEADSET** Mr Mahlodji has a very vibrant presentation style, that is why he always prefers a headset. Please note: Mr Mahlodji has a beard, so the headset should be adjustable.



From experience, HDMI causes problems on Mac Books if the on-site tech doesn't override HDCP copy protection.

for the MacBook Pro himself.

He will **bring along** the correct **adapter**



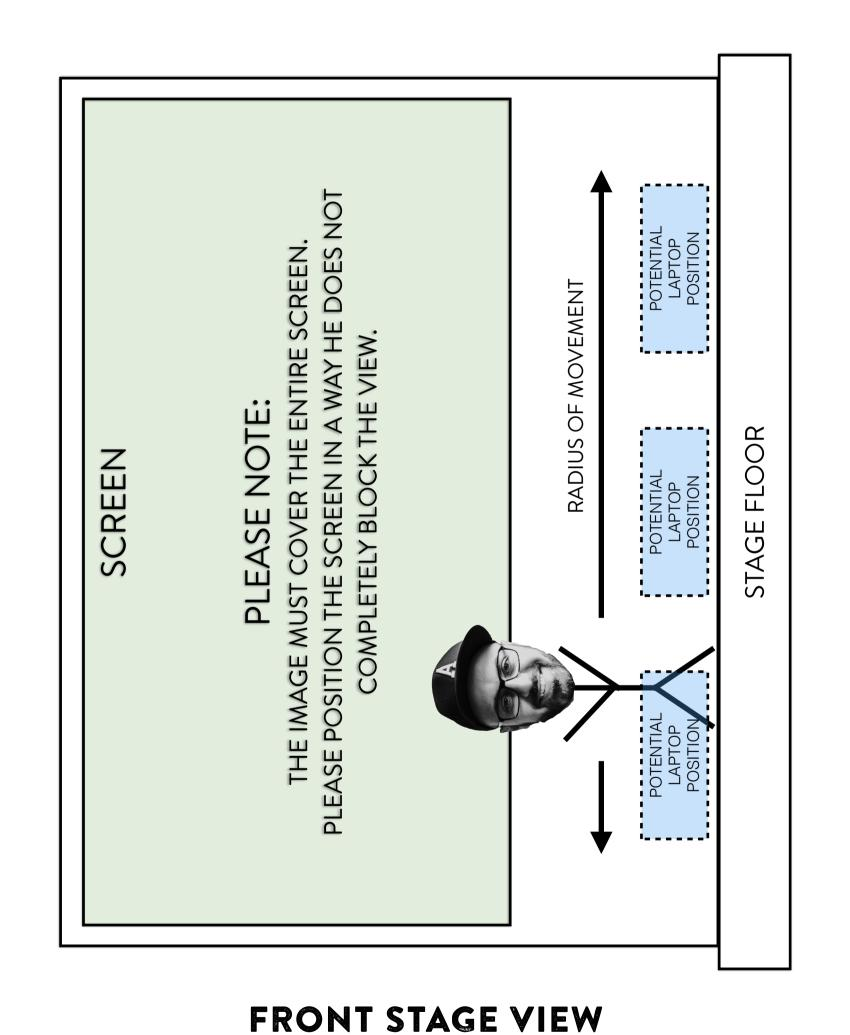
HDMI

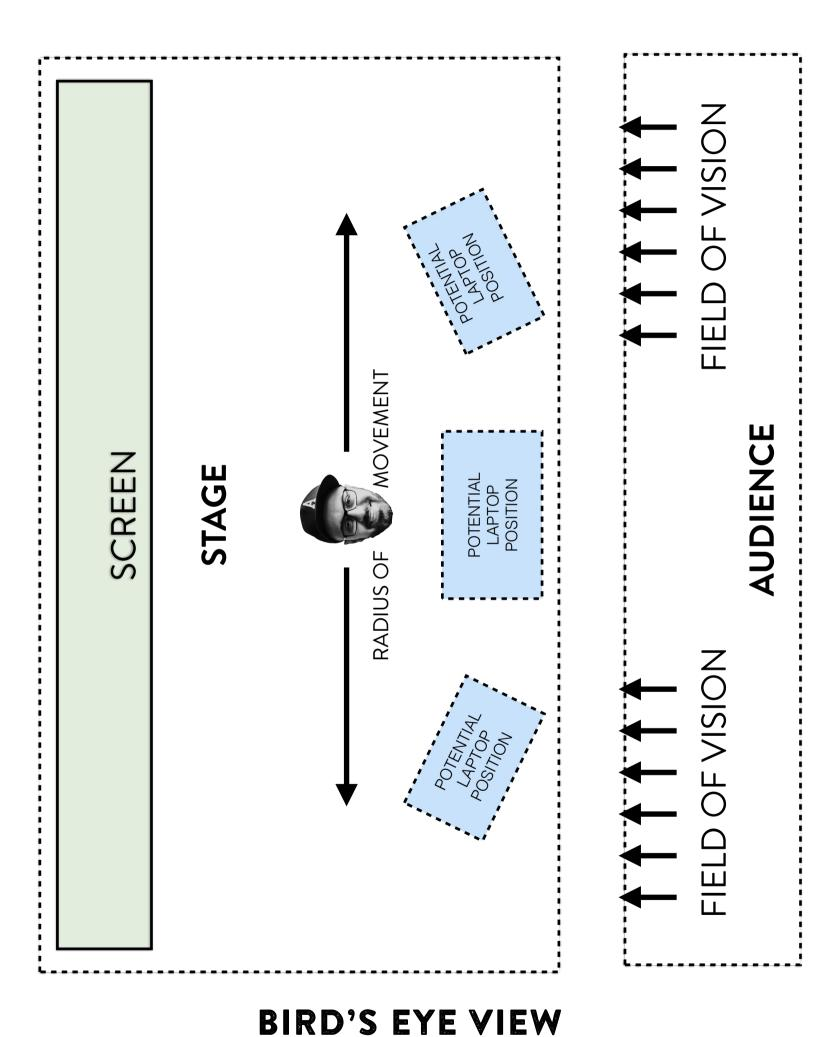




NOTE THE FOLLOWING WHEN POSITIONING THE LAPTOP: THE LAPTOP WHICH MR MAHLODJI BRINGS WITH HIM MUST BE POSITIONED ON THE STAGE AT A MAXIMUM OF 10 METRES AWAY WITHIN HIS FIELD OF VISION AND REACH (PLEASE REFER TO SUGGESTED POSITIONS ON STAGE PLAN).

REASON: RANGE OF JACK REMOTE CONTROL AND INTEGRATED PREVIEW SCREEN ON LAPTOP.





3. OTHER REQUIREMENTS & INFORMATION

ALSO IMPORTANT AND OF INTEREST

ARRIVAL AND ON-SITE FACILITIES

■ WATER

Mr Mahlodji likes to have a 1.5 litre bottle of **still** water at room temperature on stage.

PREPARATION ROOM

In order to amend his presentation and to capture the atmosphere of the event on-site, Mr Mahlodji requires a room in which he can sit alone for at least 30 minutes. He also likes to have **still** water at room temperature, pear juice and some fruits e.g. bananas and/or carrots, cucumber etc. Furthermore Mr. Mahlodji needs a 1 meter long aquarium with a pike and a koi fish for preparation.;)

AFTER THE PRESENTATION

Depending on his travels, Mr Mahlodji likes to make time for networking after his presentation, but at the same time needs a room to which he can withdraw for 15 – 20 minutes after his presentation.

IP RIGHTS AND RECORDINGS

☐ IP RIGHTS

We kindly ask you to clarify the use of photos or videos of the presentation with Mr. Mahlodji's management in advance.

RECORDINGS

Audio and video recordings are welcome, as long as this is announced to Ali Mahlodji's management in advance and the content is also usable for Mr. Mahlodji.

"ALI SAVES THE WORLD"

SALZBURGER NACHRICHTEN (NEWS FROM SALZBURG/AT)

"MAHLODJI LETS PEOPLE TELL THEIR STORIES"

SPIEGEL ONLINE

"...I AM NO LONGER AFRAID OF THE FUTURE"

CELINA K., STUDENT FROM BERLIN

